

Full Bore Ball Valve DN50 to DN200 Flanged ASME 150 and ASME 300

### Description

The M33H ISO is a full bore, two-piece body, ball valve with floating ball and has ISO mounting as a main feature, the valve has a special ball which has received a surface hardening and also benefits from having reinforced PEEK seats. The M33H ISO has been designed for use as an isolating valve, not a control valve, and can be installed in high temperature applications, such as steam up to 39 bar g and thermal oils. It is not recommended for gases applications.

#### Available types

 M33H2 ISO
 Zinc plated carbon steel body, reinforced PEEK seats and ISO mounting.

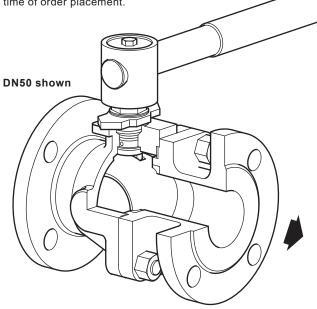
 M33H3 ISO
 Stainless steel body, reinforced PEEK seats and ISO mounting.

#### Standards

This product fully complies with the requirements of the Pressure Equipment Directive (PED) and carries the **C (** mark when so required.

#### Certification

This product is available with certification to EN 10204 3.1. **Note:** All certification/inspection requirements must be stated at the time of order placement.



# Options

- Hollow ball for DN150 and DN200 sizes Not API 6D rated.
- Self-venting ball.
- Ring joint flanges.
- Extended stems to allow full insulation.
- Operation by pneumatic actuator BVA300 series for all sizes.
- Operation by pneumatic actuator BVA300 series and declutchable gearbox.
- Operation by gearbox.
- Materials according to NACE MR0175
- Lockable handle.
- Relief valve.
- Drain plug.

TI-P133-93 CMGT Issue 3

## Sizes and pipe connections

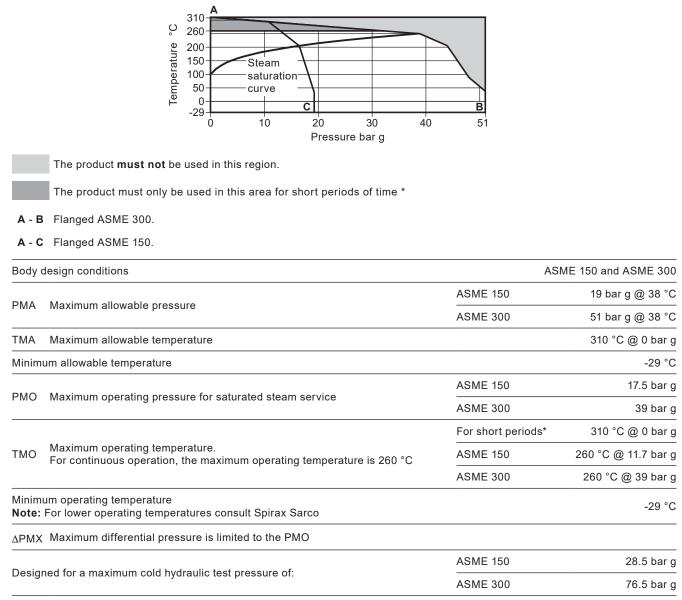
DN50, DN65, DN80, DN100, DN150 and DN200.

Standard flange ASME 150 and ASME 300 with face-to-face dimensions according to ASME B 16.10.

### **Technical data**

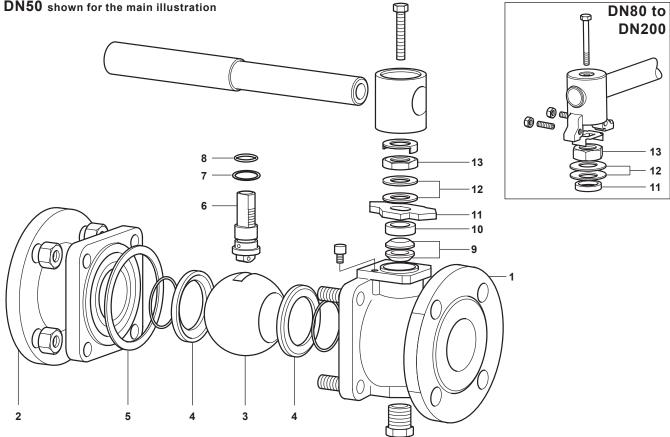
Flow characteristic	Modified linear					
Port	Full bore					
Leakage test procedure to ISO 5208 (Rate A)/EN 12266-1 (Rate A) and BS 5351						
Antistatic device	Complies with ISO 7121 and BS 5351					

# Pressure/temperature limits



### **Materials**

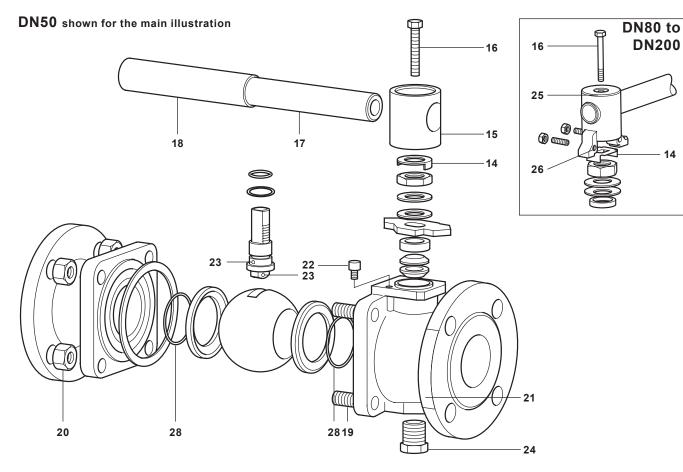




No.	Part		Material	
	Dette	M33H2 ISO	Zinc plated carbon steel	ASTM A 216 WCB
1	Body	M33H3 ISO	Stainless steel	ASTM A 351 CF8M
•		M33H2 ISO	Zinc plated carbon steel	ASTM A 216 WCB
2	Insert	M33H3 ISO	Stainless steel	ASTM A 351 CF8M
3	Solid ball		Stainless steel	AISI 316 hardened surface
4	Seat		Reinforced PEEK	
5	Body gasket		Graphite with metal insert	
<u> </u>	Otom	DN50 to DN80	Duplex stainless steel	AISI 318 LN
6	Stem	DN100 to DN200	Stainless steel	AISI 316/AISI 420
7	Lower stem seal		Reinforced PEEK	
8	Stem 'O' ring		EPDM	Geothermal
9	Upper stem packing		Graphite	
10	Separator		Zinc plated carbon steel	SAE 1010
11	Stop plate with indicator for DN50	Zinc plated carbon steel	SAE 1010	
12	Belleville stem washer		Carbon steel/stainless steel	Geothermal
13	Gland nut		Zinc plated carbon steel	SAE 1010/SAE 12L14

# Materials continued on page 4

## **Materials**

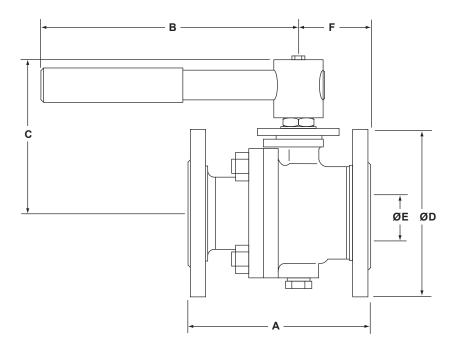


No.	Part		Material		
14	Locking plate	Stainless steel AISI 30			
15	Adaptor DN50		Zinc plated SG iron		
16	Adaptor screw		Zinc plated carbon steel	Grade 5	
17	Handle		Zinc plated carbon steel	SAE 1010	
18	Grip		Vinyl	Yellow	
19	Stud		Zinc plated alloy steel	A193-B7	
20	Nut		Zinc plated carbon steel	A194-2H	
21	Nameplate		Stainless steel	AISI 430	
22	Stop screw	Zinc plated carbon steel		SAE 12L14	
23	Antistatic device ball		Stainless steel	AISI 302	
		M33H2 ISO	Carbon steel		
24	Drain plug (optional)		Stainless steel		
25	Adaptor with indicator for DN65 to DN200	Zinc plated SG iron			
26	Stop screw for DN65 to DN200	Zinc plated carbon steel	SAE 12L 14		
27	Lifting eye (DN200 only) - not shown	Zinc plated carbon steel	SAE 1010		
28	Seat 'O' ring		EPDM	Geothermal	

# Dimensions/weights (approximate) in mm and kg

# Flanged ASME 150

Flanged AS	IVIE 150						
Size	А	В	С	D	Е	F	Weight
DN50	178	275	140	152	50	70	10.8
DN65	190	415	160	178	63	82.5	16.2
DN80	203	515	168	191	74	87	20.0
DN100	229	700	202	229	100	106	35.3
DN150	394	850	283	279	150	197	80.2
DN200	457	950	317	343	201	228	140.0
Flanged AS							
Size	Α	В	С	D	E	F	Weight
DN50	216	275	140	165	50	85.5	14.8
DN65	241	415	160	191	63	90.5	22.8
DN80	283	515	168	210	74	99	30.0
DN100	305	700	202	254	100	122	50.0
DN150	403	850	283	318	150	179	111.2
DN200	502	950	317	381	201	213	185.3



## K, values

DN	50	65	80	100	150	200	For conversion:
ĸ	300	430	750	1030	2410	4800	- C <sub>v</sub> (UK) = K <sub>v</sub> x 0.963 C <sub>v</sub> (US) = K <sub>v</sub> x 1.156

# Operating torque (N m)

DN	50	65	80	100	150	200	The torque figures shown are for a valve at maximum operating pressure that is operated frequently.
N m	90	120	190	350	750	1150	Valves that are subject to long static periods, may requi greater break-out torque.

#### Safety information, installation and maintenance

For full details see the Installation and Maintenance Instructions supplied with the product.

#### Welding

Only the models that have connections designed for welding (SW, BW, Imperial Tube connections) should be welded. Valves with flanged connections must not be welded to avoid damages to the valve and/or injury to personnel.

How to order							
	Size	DN50, DN65, DN80, DN100, DN150, DN200					
Specify:	Model	M33H_ISO					
		2 = Carbon steel	Example: 1 off Spirax Sarco DN50 flanged ASME 150 M33H2 ISO ball valve.				
	Body material	3 = Stainless steel					
	Flanges	ASME 150 or ASME 300	-				

#### **Spare parts**

The spare parts available are shown in solid outline. Parts drawn in a grey line are not supplied as spares.

#### Available spares

#### How to order spares

Always order spares by using the description given in the column headed 'Available spares' and state the size and type of ball valve.

**Example:** 1 - Seats, body gasket, lower stem seal, upper stem packing, stem 'O' ring and seat 'O'ring set for a Spirax Sarco DN80 flanged ASME 150 M33H2 ISO ball valve.

